# KATE FARLEY wallcoverings / window graphics / acrylic

# **DIGITALLY PRINTED wallcoverings**

Product KATE FARLEY digitally printed wallcovering

**Description** Digifort commercial quality vinyl wallcovering laminated onto woven/non woven fabric

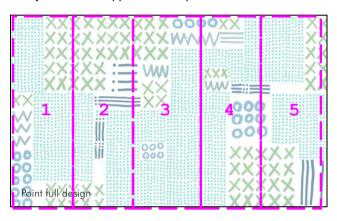
backing. These designs can also be printed on other Tektura wallcoverings.

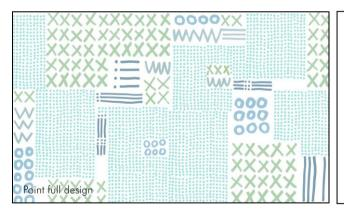
Weight From 350 grammes per square metre.

Roll Size KATE FARLEY digitally printed wallcoverings are made to order, to fit customer's own wall

dimensions. They can also be scaled up and down, stretched, cropped and either the whole design, or elements within it - can be repeated to suit. The wallcovering is supplied in precut drops. The number, width and height of each drop are determined by the final wall dimensions. Drops are supplied with extra selvedge for overlapping and trimming.

Example. 'Point' supplied in 5 drops





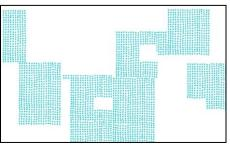
**Point**: Image shown represents a max wall size 5000mm x 3000mm.

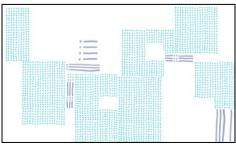
The design can be resized, cropped and repeated to fit any wall size.


#### Individual elements

(eg crosses, circles, zigzags, dots, lines etc) can be recoloured or removed as needed.

(see below)








**Lines**: Image shown represents a max wall size 5000mm x 3000mm.

The design can be resized, cropped and repeated to fit any wall size.


Individual elements (eg lines, curves, dots etc.) can be recoloured or removed as needed.



**Dot Dash**: Image shown represents a max wall size 5000mm x 3000mm.

The design can be resized, cropped and repeated to fit any wall size.

Individual elements (eg crosses, loops, zigzags, dots, lines etc) can be recoloured or removed as needed.



**Splodge**: Image shows one single repeat 53cm x 53cm . (Each splodge is max approx 30mm diameter)

The design can be repeated to fit any wall size.

Design can be recoloured as required.



**Strike**: Image shows one single repeat 53cm x 53cm. (Each strike is max approx 30mm tall)

The design can be repeated to fit any wall size.

Design can be recoloured as required.

Maximum sizes Refer to images above to see max recommended print size. All designs can be repeated to

fill bigger wall areas. Elements within each design can also be repeated or removed as

required.

Colour Kate Farley digitally printed designs are available in standard colours, and can all be

custom coloured. The background can be coloured, or left 'blank' to reveal the

wallcovering. For window film, the background can be left 'transparent'.

Fire Rating (UK) Class 0 and 1 to BS476 part 6 and 7 when adhered to a suitable substrate.

Euro classification B when adhered to suitable substrate.

Marine fire rated

Adhesive Generally Tekfix Plus, though depends on substrate.

Digital wallcovering is printed to order, and each order is unique. The pattern match points, Hanging selvedge allowance and sequence in which drops should be installed are given in hanging

instructions supplied with order. Exact pattern matching is vital. The product should not be

reverse hung.

Apply adhesive to wall surface. Carefully smooth wallcovering onto wall surface using a felt roller or felt-covered spatula. Note that allowance will have been made for trimming top and bottom to compensate for uneven walls. Overlap lengths and visually match image. (In many cases crop marks are also included at the top/bottom of each drop as an additional guide to pattern matching). Adjust position if necessary to achieve optimum pattern match. Double cut through using a sharp blade, cutting perpendicular to wall surface to ensure a clean join. Use a seam roller to ensure product is well bonded at the join. Remove any

adhesive seepage immediately with warm water.

Maintenance Digital vinyls with fabric backing are wipeable and washable, and offer some resistance to

knocks. With regular cleaning they will retain their original appearance for many years

depending on area of use.

Always carry out a trial in an inconspicuous area first, to ensure cleaning agent suitable. Avoid polishes, abrasive cleaners, solvent or bleach-based cleaners as these will damage the print and vinyl. Slight or moderate soiling can be removed using a combination of mild non-soapy detergent and a soft damp cloth/sponge. Dabbing - certainly not rubbing - is

recommended to lift the soil.

It is important to rinse off with clean water and (absorbent) cloth, always cleaning from the skirting level upwards. Individual stains should be removed as quickly as possible. This wallcovering contains antimicrobials which guard against mildew and bacterial growth

**Health & Safety** This product is classified as non-hazardous and therefore does not require any special

handling. This product does not require special labelling.

Handling/Storage Store at ambient temperatures away from heat source. Suitable lifting equipment may be

required.

Any extinguishing media are suitable. Wear self contained breathing apparatus, protective Fire Fighting

clothing and full face mask. Fumes should be ventilated immediately due to possible

liberation of noxious gases.

**Ecological** This product is not bio-degradable. Dispose of in accordance with Local Authority

regulations or via an authorised contractor.

# **DIGITALLY PRINTED window film**

Description 70 micron polymeric film, frosted or clear.

Weight 22 grammes per square metre Size Varies, depending on project

Fire Rating Euroclass B

Adhesive Product is self adhesive - permanent pressure sensitive acrylic with Kraft release liner

**Installation** Apply the film using a wet application method to saturate the glass, using either

proprietary application fluid or a solution of water with a drop of washing up liquid added. Align the film at the top edge using the 'hinge' method. Squeegee the film by applying overlapping strokes from the top centre outwards in each direction and then repeat down the film. A felt squeegee is recommended to avoid scratching. Avoid creasing the film. Once applied the film can be trimmed with a sharp blade. Be aware that water around the edge of the panel will cause dirt ingress, so avoid excess fluid towards the edges of

the film.

Maintenance The film is wipeable and washable. With occasional cleaning it will retain its original

appearance for many years depending on area of use. Always carry out a trial in an inconspicuous area first, to ensure cleaning agent suitable. Clean with a mild non-soapy detergent with a soft cloth or sponge. Excess water can be carefully removed with a soft rubber squeegee. Be aware that any grit or rough edges on the squeegee may cause

scratching.

Health & Safety This product is classified as non-hazardous and therefore does not require any special

handling. This product does not require special labelling.

Handling/Storage Store at ambient temperatures away from heat source. Suitable lifting equipment may be

required.

**Fire Fighting** Any extinguishing media are suitable. Wear self contained breathing apparatus, protective

clothing and full face mask. Fumes should be ventilated immediately due to possible

liberation of noxious gases.

Ecological This product is not bio-degradable. Dispose of in accordance with Local Authority

regulations or via an authorised contractor.

# **DIGITALLY PRINTED Acrylic**

**Description** 5mm thick cast acrylic, backprinted. The acrylic is clear, with a glossy or antiglare(matt)

surface. Supplied with flame-polished edges.

Weight 595 grammes per square metre, based on 5mm thick acrylic.

Panel size Varies, depending on project. Max recommended size 2400mm x 1200mm

Fire Rating Class 3 to BS476 part 7

**Installation** Panels are supplied ready-drilled, with satin silver mount fixings. Used in conjunction with

fittings supplied, the panels are designed to sit 18mm proud of the wall surface.

Maintenance Acrylic panels can be cleaned by washing with a solution of lukewarm water with a drop of

washing up liquid, using a soft cloth / chamois leather to loosen any dirt and grime. Then, rinse with cold water and dry with a very soft cloth / chamois leather to prevent water

spotting, and help prevent static.

Do not use chemicals, glass spray, or other abrasive cleaning materials. Do not use any

form of scraper of squeegee or other sharp instruments.

**Health & Safety** No classifiable hazardous ingredients.

Handling/Storage Large panels can be heavy and unwieldy. Handle with care. If broken or chipped, the

resultant edges can be sharp and cause cuts to skin and eyes. Wear suitable gloves. Take

precautionary measures against static discharges.

Store below 40°C and away from heat source. Store vertically on A frames (larger panels).

Suitable lifting equipment may be required

Fire Fighting

Water spray, foam, dry powder or CO2. Wear self contained breathing apparatus, protective clothing and full face mask. Fumes should be ventilated immediately due to

possible liberation of toxic, irritant and flammable vapours.

**Ecological** This product is not bio-degradable. Dispose of in accordance with Local Authority

regulations or via an authorised contractor.

TEKTURA

TEKTURA PLC, Suite 1.03 Harbour Island, 34 Harbour Exchange Square, London E14 9GE Tel 020 7536 3300 Fax 020 7536 3322